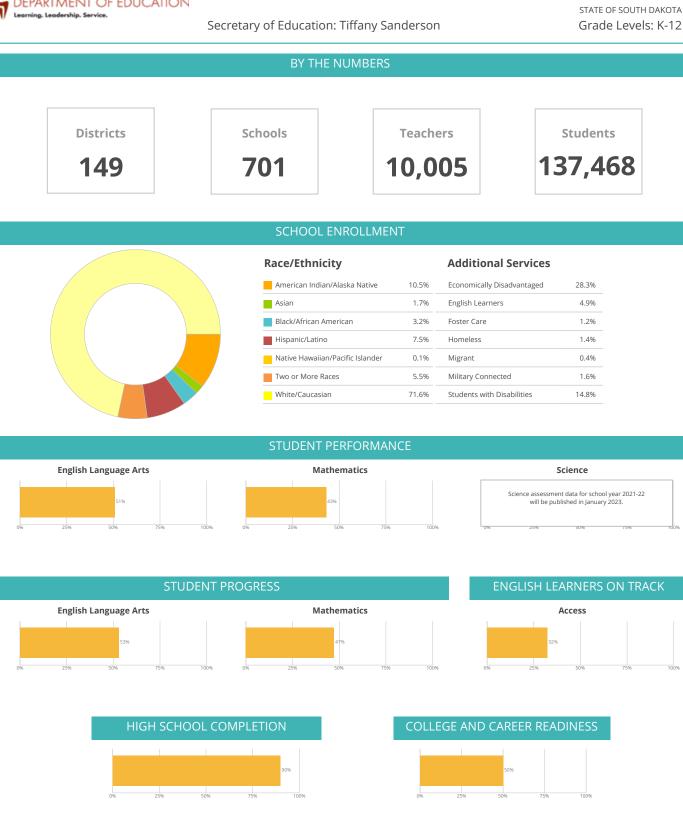



ALL DISTRICTS



ADDITIONAL STATE DETAILS

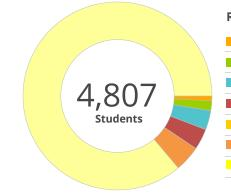




Superintendent: Larson, Jarod

BRANDON VALLEY

ALL DISTRICTS Grade Levels: KG-12

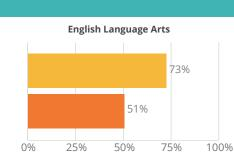


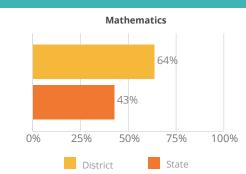
SCHOOL ENROLLMENT

Race/Ethnicity		Additional Services	
0.9%	Economically Disadvantaged	8.4%	
1.6%	English Learners	2.0%	
3.4%	Foster Care	0.5%	
3.5%	Homeless	0.2%	
0.1%	Migrant	0.0%	
4.5%	Military Connected	3.3%	
86.1%	Students with Disabilities	13.5%	
	1.6% 3.4% 3.5% 0.1% 4.5%	0.9%Economically Disadvantaged1.6%English Learners3.4%Foster Care3.5%Homeless0.1%Migrant4.5%Military Connected	



Administrators

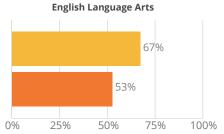


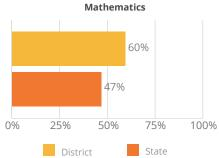


STUDENT PERFORMANCE

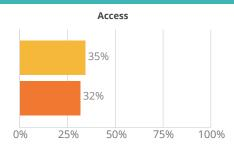
Science Science assessment data for school year 2021-22 will be published in January 2023.

STUDENT PROGRESS

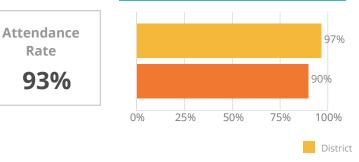




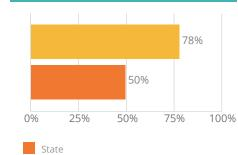
ENGLISH LEARNERS ON TRACK




HIGH SCHOOL COMPLETION



COLLEGE AND CAREER READINESS







BRANDON VALLEY MIDDLE SCHOOL

BRANDON VALLEY Grade Levels: 07-08

Principal: Brad Thorson

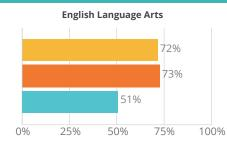
707 Students

SCHOOL ENROLLMENT

Race/Ethnicity		Additional Services	
American Indian/Alaska Native	0.4%	Economically Disadvantaged	11.0%
Asian	2.3%	English Learners	2.7%
Black/African American	4.7%	Foster Care	0.3%
Hispanic/Latino	3.3%	Homeless	0.0%
Native Hawaiian/Pacific Islander	0.0%	Migrant	0.0%
Two or More Races	3.7%	Military Connected	3.7%
White/Caucasian	85.7%	Students with Disabilities	10.5%



2.00



English Language Arts

25%

0%

71%

67%

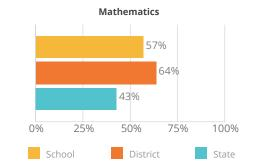
75%


100%

53%

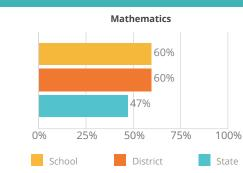
50%

STUDENT PERFORMANCE

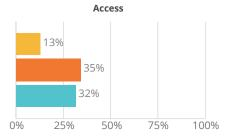




STUDENT PROGRESS



ENGLISH LEARNERS ON TRACK



OVERALL SCORE

Il school SPI scores will not be reported in the 2021-2022 public report card, however school support designations are shown a the top of the front page for each school. SPI scores were calculated and reported only in the private report card.	Attendance Rate 90%
	Chronic Absenteeism Rate
	11%